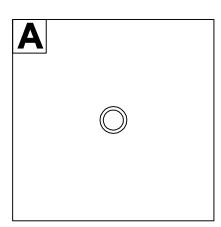
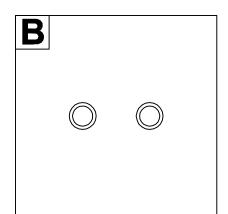
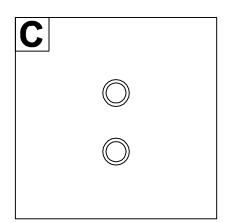
JETS: Hydro Air 10-5100, 135 GPM

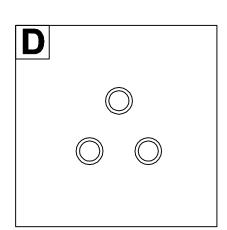
NOTE:

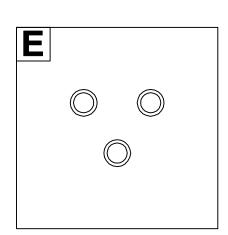
No jet shall be closer than 8" to any other jet, nor shall its center be closer than 3" to the waterline.

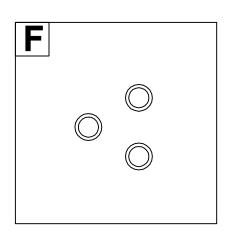


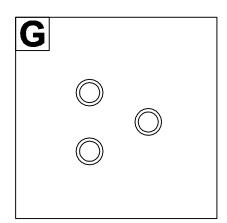


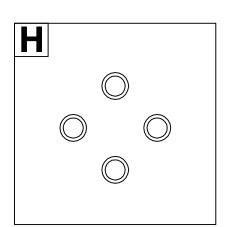


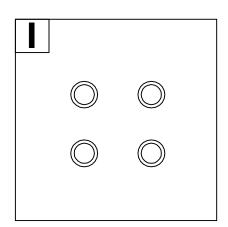












ALL DIMENSIONS SUBJECT TO 1/4" TOLERANCES

NESPA ENTERPRISES INC. 2800 Richter Ave. Suite C Oroville, CA 95966 Office: (530) 534-9910 Fax: (530) 534-9915

E-Mail: sales@tiledspas.com Web Site: www.tiledspas.com

TiledSpas

DWG TYPE

CONFIGURATION

DWG NAME

JETS

DATE 10/26/2009

PAGE 1 OF 1